

Discussion Papers

Collana di E-papers del Dipartimento di Scienze Economiche – Università di Pisa



Marco Guerrazzi

Expectations, Employment and Prices: A Suggested Interpretation of the New 'Farmerian' Economics

Discussion Paper n. 116

2011

Discussion Paper n. 116, presentato: maggio 2011

Indirizzo dell'Autore:

Dipartimento di scienze economiche, via F. Serafini n. 3, 56100 PISA – Italy

tel. (+39) 050 2212434 fax: (+39) 050 2212450 Email: guerrazzi@ec.unipi.it

web site: http://www.dse.ec.unipi.it/persone/ricercatori/Guerrazzi/INDEX.HTM

© Marco Guerrazzi

La presente pubblicazione ottempera agli obblighi previsti dall'art. 1 del decreto legislativo luogotenenziale 31 agosto 1945, n. 660.

Ringraziamenti

Questo lavoro è dedicato a mia figlia Allegra. Desidero ringraziare Roger E.A. Farmer e Nadia Garbellini per le loro osservazioni e i loro suggerimenti forniti in occasione di precedenti stesure del testo. La presente versione ha inoltre beneficato di utili commenti ricevuti in occasione della VII Conferenza STOREP (Trento, giugno 2010). L'autore resta l'unico responsabile di eventuali errori ed omissioni.

Si prega di citare così:

Marco Guerrazzi (2011), "Expectations, Employment and Prices: A Suggested Interpretation of the New 'Farmerian' Economics", Discussion Papers del Dipartimento di Scienze Economiche – Università di Pisa, n. 116 (http://www-dse.ec.unipi.it/ricerca/discussion-papers.htm).

Discussion Paper

n. 116



Marco Guerrazzi

Expectations, Employment and Prices: A Suggested Interpretation of the New 'Farmerian' Economics

Abstract

This paper aims at providing a critical assessment of the new 'Farmerian' economics, i.e. the recent Farmer's attempt to provide a new micro-foundation of the *General Theory* grounded on modern search and business cycle theories. Specifically, I develop a theoretical model that summarizes the main arguments of the suggested approach by showing that a special importance has to be attached to the search mechanism, the choice of units and 'animal spirits' modelling. Thereafter, referring to self-made real-business-cycle experiments, I discuss the main empirical implications of the resulting framework. Finally, I consider its policy implications by stressing the problematic nature of demand management interventions and the advisability of extending the role of the central bank in preventing financial bubbles and crashes.

Keywords: New 'Farmerian' Economics, Search Theory, Demand Constrained Equilibrium, Bubbles and Crashes.

JEL Classification: E12, E24.

Contents

| 1. Introduction | 1 |
|---|----|
| 2. Theoretical Framework | 2 |
| 2.1 Wage Earners | 2 |
| 2.2 Profit Earners | 3 |
| 2.3 Search. | 4 |
| 2.4 Social Optimum | 6 |
| 2.5 Aggregate Demand and Supply | 8 |
| 2.6 Demand Constrained Equilibrium and its Wage Function | 10 |
| 3. Empirical Implication | 14 |
| 3.1 Pro-Cyclicality of Real Wages and a Rationale for the Shimer Puzzle | 15 |
| 3.2 US versus European Labour Markets | 15 |
| 4. Policy Implications | 16 |
| 4.1 Fiscal Policies | 16 |
| 4.2 Monetary Policies | 16 |
| 4.3 A New Policy Proposal | 17 |
| 5. Concluding Remarks | 18 |
| Appendix: Optimal Fiscal Policies | 19 |
| Acknowledgments | 20 |
| References | 20 |

1. Introduction

In a recent array of papers and a book, Farmer (2008a-b, 2009, 2010a-b-c) provides a new microfoundation of Keynes's (1936) *General Theory* grounded on modern search and business cycle theories. Specifically, Farmer's (2008a-b, 2009, 2010a-b-c) research agenda aims at combining some fundamental Keynesian ideas – such as the importance of beliefs and expectations in determining the level of the economic activity via effective demand and the idea that there is something distinctive about the labour market – with the traditional Walrasian general equilibrium theory without relying on the usual sticky price assumption. The result of this ambitious work is a competitive two-sided search framework in which labour instead of output is used to post vacancies, output and employment are demand driven, the nominal wage is used as numeraire while prices are assumed to be perfectly flexible. This last feature is quite relevant; indeed, the refusal of the sticky price hypothesis is an attribute that distances Farmer's (2008a-b, 2009, 2010a-b-c) framework from the New Keynesian paradigm by building the bases of a new theoretical paradigm closer to the 'Old Keynesian' economics as it was interpreted by Leijonhufvud (1968).

In this paper, I aim at providing a critical assessment of the New 'Farmerian' economics. First, following Guerrazzi (2011) I provide and discuss a simple theoretical model that summarizes the main arguments of the suggested approach by showing that a special importance has to be attached to the search mechanism, the choice of units and 'animal spirits' modelling. An interesting theoretical finding coming from this framework is the possibility of an endogenous real stickiness in the neighbourhood of the first-best allocation.

Thereafter, referring to self-made real-business-cycle (RBC) experiments (e.g. Guerrazzi 2011 and Gelain and Guerrazzi 2010), I discuss the main empirical implications of the New 'Farmerian' economics by stressing its potential ability to explain recent evidence on macroeconomic fluctuations together with some stylized facts concerning the mild volatility of labour productivity vis-à-vis wide oscillations in labour market tightness indicators.

Moreover, I consider the policy implications of the New 'Farmerian' economics by stressing the problematic nature of traditional demand management interventions and the advisability of extending the role of the central bank in preventing financial bubbles and stop crashes through the stabilization of stock and housing market prices. However, I also argue that there are some political issues such that the mentioned ceiling-and-floor price policy might run in the same troubles usually associated with more conventional public interventions.

Finally, I put forward the lines for new theoretical and empirical developments by emphasising that an additional effort has to be addressed towards the actual determination of expectations and their transmission to the real economy.

The paper is arranged as follows. Section 2 provides a simple theoretical framework. Section 3 discuss its empirical implications. Section 4 provides some policy implications. Finally, section 5 concludes.

2. Theoretical Framework

In this section, following Guerrazzi (2011), I develop a simple theoretical framework that summarizes the main arguments put forward by Farmer (2008a-b, 2009, 2010a-b-c). Specifically, resuming some elements of Cambridge theory of distribution (e.g. Kaldor 1955-1956), I consider a model economy in which a unit mass of two kinds of price-taking heterogeneous agents coexist in a time-less environment. Each kind of agents refers to an income earners' category which is assumed to be characterized by a specific propensity to consume and a specific task. On the one hand, wage earners, i.e. the owners of labour services, are saving-constrained and consume the whole income raised by supplying a fixed endowment of labour that can be allocated to production or recruiting activities. On the other hand, profit earners, i.e. the owners of the capital stock and/or overhead workers, save the whole income raised by employing wage earners and arranging a stochastic production process. The net-of-wage payments saved by profit earners implicitly define the yield on employed capital and are exploited to finance investment expenditure. Moreover, in order to pin down the equilibrium of the model economy, I assume that profit earners' investment expenditure is exogenously given through the so-called 'state of long-term expectations', i.e. a latent variable that conveys the 'animal spirits' of profit earners.

2.1 Wage Earners

Without loss of generality, I assume the existence of a large number of identical wage earners. Thereafter, the problem of the representative wage earner is given by

¹ The resumption of the Cambridge theory of distribution is not meant to represent a society divided in proletarians and capitalists. On the contrary, this theory is meant to represent a model economy in which the equilibrium on the market for goods determines (inter alia) the real wage. This feature can be very important with a search labour market that does not deliver any price signal (e.g. Solow and Stiglitz 1968).

² Following the cash-flow criterion by Abel et al. (1989), these two assumptions place the economy in the border-line region between dynamic efficiency and inefficiency. However, in the analysis that follows nothing would be changed by assuming that profit earners consume a share of their investment expenditure. The 'usual' situation in which investments are financed out the savings of workers is analyzed in the overlapping generations model developed by Farmer (2010b, Chapter 4).

$$\max_{C} \log(C)$$
s.to
$$pC \le wL$$

$$L + U = H$$
(1)

where C is real consumption, p is the price level, L is the fraction of employed wage earners, w is the nominal wage, U is the fraction of unemployed wage earners while H=1 is the individual labour supply.

From the individual perspective, current employment and labour supply are assumed to be linked by the following expression:

$$L = hH = h \tag{2}$$

where h is hiring effectiveness.

The hiring effectiveness – taken parametrically by wage earners – can be determined as

$$h = \left(\frac{\overline{L}}{\overline{H}}\right) = \overline{L} \tag{3}$$

where \overline{L} is aggregate employment while $\overline{H} = 1$ is the aggregate labour supply.

The expression in (3) conveys a typical 'thick' market externality, i.e. the higher (lower) the aggregate employment rate, the easier (harder) for a wage earner to find a job (e.g. Diamond 1982).

The solution of the problem in (1) is given by

$$C = \left(\frac{w}{p}\right) L \tag{4}$$

2.2 Profit Earners

Symmetrically with wage earners, I assume the existence of a large number of identical profit earners. Thereafter, the representative profit earner is assumed to arrange the production of a homogeneous-perishable good by means of the following Cobb-Douglas production function:

$$Y = AK^{\alpha}X^{1-\alpha} \qquad 0 < \alpha < 1 \tag{5}$$

where Y is output, A is a common-knowledge productivity shock, K is the fixed capital stock, X is the fraction of employed wage earners allocated to production activities while α $(1-\alpha)$ is the output elasticity with respect to capital (labour).

Taking the production function in (5) into account, the problem of the representative profit earner is the following:

 $^{^{3}}$ In conventional RBC models the log of A is assumed to follow a stochastic first-order autoregressive process that drives the trend of the model economy (e.g. Kydland and Prescott 1982).

$$\max_{V} pAK^{\alpha}X^{1-\alpha} - wL$$
s.to
$$I = Y - \left(\frac{w}{p}\right)L$$

$$L = X + V$$
(6)

where I are investments in real terms while V is the fraction of employed wage earners allocated to recruiting activities by the representative profit earner.

Current employment and the fraction of wage earners allocated to recruiting activities are assumed to be linked by

$$L = vV \tag{7}$$

where v is the recruiting efficiency.

The expression in (7) is aimed at providing a micro-foundation for applications processing and it suggests that each profit earner knows that V corporate recruiters can hire vV wage earners X of whom will be employed in production activities.

Similarly to the hiring effectiveness, the recruiting efficiency – taken parametrically by the individual profit earner – can be determined as

$$v = \left(\frac{\overline{L}}{\overline{V}}\right) \tag{8}$$

where \overline{V} is the fraction of wage earners allocated to recruiting activities by all profit earners in the whole economy.

Taking into account of the results in (6) and (7), the first-order condition (FOC) for the problem in (6) can be written as

$$\left(\left(1-\alpha\right)\frac{Y}{L} - \left(\frac{w}{p}\right)\right)(p+\lambda) = 0$$
(9)

where λ is the Lagrange multiplier on the real investment resource constraint.

2.3 Search

Now I describe how searching wage earners find jobs in the economy as a whole. Specifically, following Farmer (2008a-b, 2009, 2010a-b-c), the aggregate search technology that moves wage earners towards profit earners is assumed to be given by the following Cobb-Douglas matching function:

$$\overline{L} = \overline{H}^{\gamma} \overline{V}^{1-\gamma} \qquad 0 < \gamma < 1 \tag{10}$$

where γ is the matching elasticity.

The expression in (10) suggests that aggregate employment is the result of the matching between all the job seeking wage earners and the corporate recruiters employed by all the profit

earners displaced in the whole economy. Therefore, in contrast to the standard matching approach popularized by Pissarides (2000), Farmer (2008a-b, 2009, 2010a-b-c) assumes that vacancies are posted by using labour instead of output so that profit earners do not have unfilled positions. On the contrary, they have to employ a fraction of the labour force in recruiting activities misappropriating resources to production.

Considering the unit value of the fixed aggregate – and individual – labour supply, (10) simplifies to

$$\overline{L} = \overline{V}^{1-\gamma} \tag{11}$$

The expression in (11) describes how aggregate employment is related to the aggregate recruiting effort arranged by all the profit earners. Again, taking into account the unit value of the fixed labour supply, a simple manipulation of (11) also allows to derive a stable trade-off between the aggregate level of recruiters and the total amount of job seeking wage earners which provides a version of the well-known Beveridge curve that, in turn, summarizes the operation of search and production externalities in the whole economy.⁴ Specifically,

$$\overline{V} = \left(1 - \overline{U}\right)^{\frac{1}{1 - \gamma}} \tag{12}$$

where \overline{U} is the aggregate unemployment rate. Such a Beveridge curve is illustrated in figure 1.

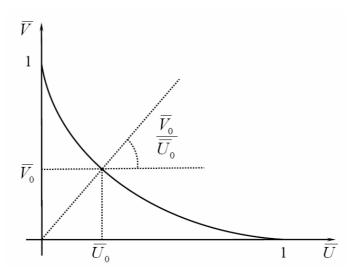


Figure 1: Beveridge curve.

The Beveridge curve in figure 1 crosses the vertical axis when all the wage earners are allocated to recruiting activities and there is no unemployment while it crosses the horizontal axis when all the wage earners are unemployed and no profit earner carries out recruiting activities.

_

⁴ The stability of the Beveridge curve is argued by Abraham and Katz (1986).

Moreover, the higher (lower) γ , the closer (more distant) the Beveridge curve from its Cartesian references. This geometrical feature can be quite useful; indeed, Solow (1998) provided a definition of labour market flexibility in terms of the Beveridge curve distance from its axes. Specifically, the closer (more distant) the Beveridge curve from its axes, the more (less) flexible the labour market. As a consequence, in this framework γ provides a ready-to-use measure of labour market flexibility.

In spite of the unit of measurement of job vacancies, the Beveridge curve adopted in the traditional matching approach popularized by Pissarides (2000) is different from the one in (12). Specifically, such a negative relationship between job vacancies (or recruiters) and unemployment is usually derived by considering the steady-state of a dynamic law for employment in which the outflows are given by a fixed fraction of the employed labour force while the inflows are described by a constant-returns-to-scale Cobb-Douglas combination between vacancies and unemployment. Therefore, closer to Farmer's (2008a-b, 2009, 2010a-b-c) search proposal seems to be Hansen's (1970) seminal approach to vacant jobs who derived a negative equilibrium relationship between job vacancies and unemployment from more primitive assumptions on the frictions of an auction labour market in which actual employment is never on the supply curve (if the wage rate is below equilibrium) or the demand curve (when above equilibrium), but to the left of both the demand and supply curve (Hansen 1970, p. 6).

Considering a situation of 'symmetric' equilibrium, i.e. a situation in which $\overline{L}=L$ and $\overline{V}=V$, then it becomes possible to convey the recruiting efficiency as a function of aggregate employment. Specifically, exploiting the results in (6), (7) and (11) it is possible to derive

$$v = L^{-\frac{\gamma}{1-\gamma}} \tag{13}$$

In contrast to (3), the expression in (13) conveys a typical 'thin market' externality, i.e. the recruiting efficiency relevant for profit earners' problem is higher (lower), the lower (higher) is aggregate employment (e.g. Diamond 1982). This external effect has the same impact on profit earners as a positive (negative) productivity shock.

2.4 Social Optimum

In order to have an efficient benchmark for the evaluation of realized allocations, I analyze the problem of an omniscient-impartial social planner who can operate simultaneously the production and the matching technologies by internalizing the externality factor in (13). In a subsequent part of the paper, this exercise will provide some insights on the properties of the equilibrium wage function.

Assuming that the social planner attaches the same weight to each income category, the Pareto-optimal allocation is defined by the level of employment that maximizes the sum between wage income and the net-of-wage payments in real terms, i.e. the level of L that maximizes the real output for any given level of the productivity shock and the stock of employed capital.⁵ As a consequence, taking into account of the results in (5), (6), (7) and (13) the social planner problem is the following:

$$\max_{L} AK^{\alpha} \left(L \left(1 - L^{\frac{\gamma}{1 - \gamma}} \right) \right)^{1 - \alpha} \tag{14}$$

Therefore, the social-optimal level of employment is given by

$$L_{\rm S} = \left(1 - \gamma\right)^{\frac{1 - \gamma}{\gamma}} \tag{15}$$

Obviously, $U_S = 1 - L_s$ provides the social-optimal unemployment rate.⁶

It is worth noting that L_s and U_s depend only on the unique parameter of the matching technology that also conveys the steepness of the Beveridge curve. Specifically, the higher (lower) γ , the lower (higher) the social-optimal level of employment. As a consequence, having in mind the argument about γ as a measure of labour market flexibility, the model economy displays a trade-off between efficiency and flexibility, i.e. a more (less) flexible labour market conveys a lower (higher) social-optimal employment rate.

The social planner problem is illustrated in figure 2.

The diagram in figure 2 allows to clarify some important features of production and matching technologies. Obviously, whenever L=0 there is no production because no wage earner is employed. However, there is no production even when L=1. In this case, taking the result in (13) into account, the aggregate recruiting efficiency would be equal to 1. Therefore, search and production externalities would lead profit earners to allocate all the employees to recruiting while no wage earner would be allocated to production activities.⁸ As a consequence, total output is at its

 $^{^{5}}$ With a competitive auction model of the labour market, the Pareto-optimal allocation would be $\,L_{\rm S}=H=1$.

 $^{^6}$ Guerrazzi (2011) recalls that under constant nominal wages U_S is also a fair approximation of the NAIRU. In other words, when w is constant the social-optimal unemployment rate is characterized by a nearly null inflation rate.

⁷ Farmer (2008b, 2009, 2010b) sets $\gamma=1/2$, so that he derives $L_S=U_S=1/2$. By contrast, Farmer (2010a) parameterizes the Beveridge curve in order to have a social optimal unemployment rate equal to 5%. Finally, Guerrazzi (2011) calibrates γ in order to have a social-optimal unemployment rate around 5.8%, a figure consistent with the historical US unemployment rate.

 $^{^{8}}$ Whenever $\overline{U}=0\,$ the corresponding point on the Beveridge curve is $\,\overline{\!V}=1\,.$

maximum level Y_S whenever $L = L_S$. Any additional employed wage earner would not produce additional output but he would be simply employed in recruiting additional recruiters without improving the resulting allocation.

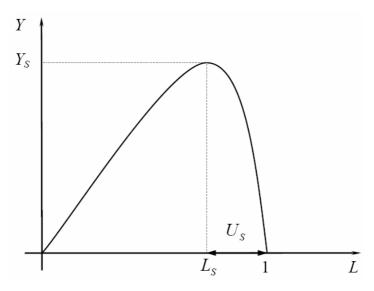


Figure 2: Social-optimal level of (un)employment.

2.5 Aggregate Demand and Supply

Taking the national account identity into consideration, the value of aggregate demand (AD) can be obtained by pricing at the current price level the sum between the real components of the aggregate expenditure. Hence,

$$AD = p(C+I) \tag{16}$$

Following the choice of units made by Keynes (1936) in the *General Theory* (Chapter 4, p. 41) and resumed by Farmer (2008a-b, 2009, 2010a-b-c), I use the nominal wage as numeraire. Therefore, taking into account of the results in (4) and (16) the value of aggregate demand in wage units can be written as

$$\frac{AD}{W} = L + \hat{I} \tag{17}$$

where $\hat{I} = (w/p)^{-1}I$ is the exogenously given investment expenditure measured in wage units.

Assuming that investment expenditure is an autonomous components of aggregate demand formalizes in a very simple way a central issue of the *General Theory*, i.e. the idea that investment

⁹ In Farmer (2008a), Guerrazzi (2011) and Gelain and Guerrazzi (2010) \hat{I} is assumed to follow a stochastic first-order autoregressive process whose eigenvalue is constrained inside the unit circle. As shown by Kurz (2008), such an erratic process can be consistent with a Bayesian learning inference in a non-stationary environment.

expenditure evolves exogenously with no regard for expected profits. By contrast, in this framework as well as in the *General Theory* the main driving force of investments is given by the state of long-term expectations, i.e. a latent variable that conveys the animal spirits of entrepreneurs (e.g. Keynes 1936, Chapter 12, p. 149). As a consequence, the determinants of this latent variable takes on a very special importance in the Farmer (2008a-b, 2009, 2010a-b-c) theoretical proposal.¹⁰

Let me now turn to aggregate supply. In the *General Theory* (Chapter 3, pp. 24-25), Keynes (1936) defined the value of aggregate supply by having in mind the idea of entrepreneurs that compete one another for the production factors by means of price adjustments. As suggested by Farmer (2008a-b, 2009, 2010a-b-c), in a one-good economy the equation that triggers competition for labour factor is the FOC in (9). Therefore, if the nominal wage is chosen as numeraire, then the value of aggregate supply in wage units is simply given by

$$\frac{AS}{W} = \frac{1}{1 - \alpha}L\tag{18}$$

The equilibrium condition for the goods market, i.e. AD = AS, provides the following solutions for the value of output in wage units and the level of employment:

$$\left(\frac{w^*}{p^*}\right)^{-1} Y^* = \frac{1}{\alpha} \hat{I} \quad \text{and} \quad L^* = \frac{1-\alpha}{\alpha} \hat{I}$$
 (19)

Obviously, $U^* = 1 - L^*$ provides the corresponding rate of actual unemployment.

An interesting feature of the results in (19) is the multiplicative effect on the value of output played by the inverse of the capital share.¹¹ Aggregate demand and supply in wage units are illustrated in figure 3.

Considering the autonomous nature of the investment expenditure, there is no certainty that actual (un)employment coincides with its social-optimal level. For instance, the version of the Keynesian cross in figure 3 shows a situation in which actual employment is lower than the social-optimal level so that the model economy is experiencing inefficient and involuntary unemployment.¹² Moreover, it is possible to observe that the unit value of the labour supply and the results in (19) impose precise lower and upper bounds for the magnitude of the investment expenditure in wage units. Specifically,

¹⁰ In Farmer (2010a-b), the state of long-term expectation can also be responsive of a relevant wealth effect on consumption expenditure.

¹¹ In conventional macroeconomic textbooks this effect is played by the inverse of the marginal propensity to save.

¹² As shown in Appendix, this framework can also be exploited to design balanced fiscal policies that successfully implement the social-optimal level of (un)employment.

$$0 \le \hat{I} < \frac{\alpha}{1 - \alpha} \tag{20}$$

The expression in (20) is straightforward. On the one hand, positive solutions for $(w^*/p^*)^{-1}Y^*$ and L^* are not consistent with a negative realization of \hat{I} . On the other hand, a value of \hat{I} higher than $\alpha/(1-\alpha)$ would be meaningless because it will result in an equilibrium employment higher than the available labour supply. The combination of those results suggests that the investment expenditure – as well as the latent variable that drives its evolution – has to be constrained inside well-defined boundaries.

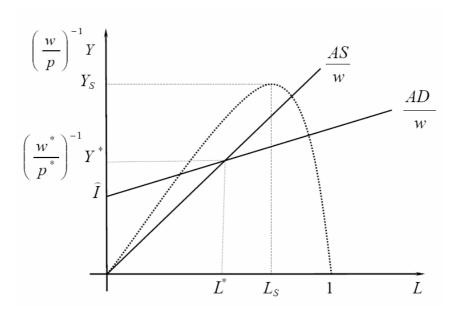


Figure 3: Aggregate demand and supply in wage units.

Finally, it is worth noting that in this demand-driven competitive search framework the Hosios (1990) condition works just as a constraint on the actual realization of \hat{I} . Specifically, whenever $\hat{I} = (\alpha/(1-\alpha))L_S$ the resulting equilibrium allocation is Pareto-optimal.¹³

2.6 Demand Constrained Equilibrium and its Wage Function

Now I provide a formal definition of equilibrium based on the building blocks outlined above. Following Farmer (2008a-b, 2009, 2010a-b-c), I exploit the term 'Demand Constrained

-

¹³ In the conventional search approach popularized by Pissarides (2000) the Hosios (1990) condition provides that the workers' bargaining power has to be equal to the matching elasticity with respect to unemployment.

Equilibrium' (DCE) in order to describe a demand-driven competitive search model closed by a balance material condition. ¹⁴ Hence,

Definition For each $\hat{I} \in [0,(\alpha/(1-\alpha)))$, A > 0 and K > 0 a symmetric DCE is given by

(i) a real wage
$$\left(\frac{w^*}{p^*}\right)$$
;

- (ii) a production plan $\{Y^*, V^*, X^*, L^*, U^*\}$;
- (iii) a consumption allocation C^* , and
- (*iv*) a pair $\{h^*, v^*\}$

with the following properties:

• Feasibility and market-clearing in the market for goods:

$$Y^* = AK^{\alpha} \left(X^* \right)^{1-\alpha} \tag{21}$$

$$L^* = X^* + V^* (22)$$

$$U^* = 1 - L^* (23)$$

$$C^* + \hat{I}\left(\frac{w^*}{p^*}\right) = Y^* \tag{24}$$

• Consistency with the optimal choices of wage and profit earners:

$$C^* = \left(\frac{w^*}{p^*}\right)L^* \tag{25}$$

$$\left(1 - \alpha\right) \frac{Y^*}{L^*} = \left(\frac{w^*}{p^*}\right) \tag{26}$$

• Search market equilibrium:

$$h^* = L^* \tag{27}$$

$$v^* = \left(\frac{L^*}{V^*}\right) \tag{28}$$

$$V^* = \left(1 - U^*\right)^{\frac{1}{1 - \gamma}} \tag{29}$$

It is worth noting that in a DCE all nominal variables are expressed in money wage units and in sharp contrast with the competitive search equilibrium framework suggested by Moen (1997) no

¹⁴ The only common heritage with the fixed-price disequilibrium models developed (inter alia) by Benassy (1975), Drèze (1975) and Malinvaud (1977) is the Keynesian idea of effective demand.

agent has incentives to change its behaviour even if L^* is different from L_S . Furthermore, the results in (21), (22), (23) and (29) suggest that the FOC in (26) can be alternatively written as

$$\left(\frac{w^*}{p^*}\right) = (1-\alpha)AK^{\alpha} \frac{\left(1-\left(L^*\right)^{\frac{\gamma}{1-\gamma}}\right)^{1-\alpha}}{\left(L^*\right)^{\alpha}}$$
(30)

where $L^* \in [0,1]$.

The expression in (30) is the equilibrium wage function and shows that for any eligible equilibrium employment rate, a positive (negative) productivity shock or an improvement (deterioration) in capital accumulation leads to an increase (decrease) of the corresponding equilibrium real wage. Moreover, consistently with the Cambridge theory of distribution, (30) suggests that (w^*/p^*) adjusts itself in order to make coherent the employment level delivered by the equilibrium on the goods market with profit earners' employment decisions (e.g. Solow and Stiglitz 1968 p. 537). Moreover, the results in (19) imply that

$$\lim_{\hat{I} \to \left(\frac{\alpha}{1-\alpha}\right)^{-}} L^{*} = V^{*} = 1 \text{ so that } \lim_{\hat{I} \to \left(\frac{\alpha}{1-\alpha}\right)^{-}} \left(\frac{w^{*}}{p^{*}}\right) = 0$$
(31)

$$\lim_{\hat{t} \to 0^{+}} L^{*} = V^{*} = 0 \quad \text{so that} \qquad \lim_{\hat{t} \to 0^{+}} \left(\frac{w^{*}}{p^{*}} \right) = +\infty$$
 (32)

The expressions in (31) and (32) are quite simple. On the one hand, a full employment DCE, is characterized by the fact that there is no production while labour is a free-good. On the other hand, a DCE in which no wage earner is employed is obviously characterized by the absence of production. However, given that labour is so scarce, profit earners would be willing to pay a real wage that tends to infinity. The equilibrium wage function is illustrated in figure 4.

The diagram in figure 4 also allows to clarify some important features of the non-linear expression in (30). First, the equilibrium wage function is strictly decreasing and this suggests a quite conventional trade-off between real wages and equilibrium employment.¹⁸ Second, for

$$\hat{I}\left(\frac{w^*}{p^*}\right)K^{-1}$$
.

¹⁶ In this case search and production externalities disappear, i.e. $h^* = 1$ while $v^* \to +\infty$.

¹⁵ Specularly, the DCE real interest rate consistent with a zero-profit condition on profit earners' side would be equal to

¹⁷ Conversely, in this case externalities are at their maximum level, i.e. $h^* = v^* = 0$.

¹⁸ This model economy fulfils what Keynes (1936) in the *General Theory* (Chapter 2, p. 5) defined as the 'first postulate of classical economics'. As a consequence, the real wage is always equal to the marginal productivity of labour.

 $L^* = L_S$ there is an inflection point in the equilibrium wage function. Specifically, whenever the actual realization of L^* is lower (higher) than L_S , the equilibrium wage function is convex (concave).

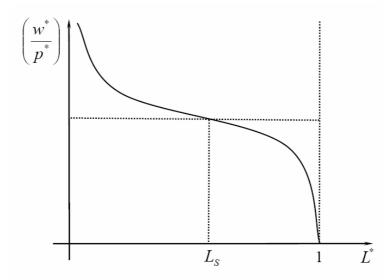


Figure 4: Equilibrium wage function.

Reminding the social planner problem developed above and illustrated in figure 2, the reason why the inflection point of the equilibrium wage function coincides with the social-optimal (un)employment level is straightforward; indeed, equilibrium employment levels lower than $L_{\rm S}$ are associated with increasing total output because the employment of additional wage earners improves the resulting allocation at decreasing rates. Therefore, the average and marginal product of labour display the conventional convex decreasing path. However, beyond $L_{\rm S}$ total output starts to decrease because the employment of additional wage earners would not produce additional output but they would be simply employed in recruiting additional corporate recruiters. As a consequence, this leads the average and marginal product of labour to follow a decreasing concave path that quickly converges to zero.

The possibility of a turning point in the concavity of the equilibrium wage function is an intriguing feature of Farmer's (2008a-b, 2009, 2010a-b-c) demand-driven competitive search framework stressed for the first time by Guerrazzi (2011). This result implies that equilibrium employment rates next to $L_{\rm S}$ imply a quite flat trade-off between equilibrium real wages and

Moreover, ceteris paribus, an increase (decrease) in employment is always followed by a decrease (increase) in the real wage.

(un)employment. Therefore, even if all agents are price-takers and prices are free to adjust, the model economy delivers an original possible endogenous source of real stickiness. A graphical description of a DCE is given in figure 5.

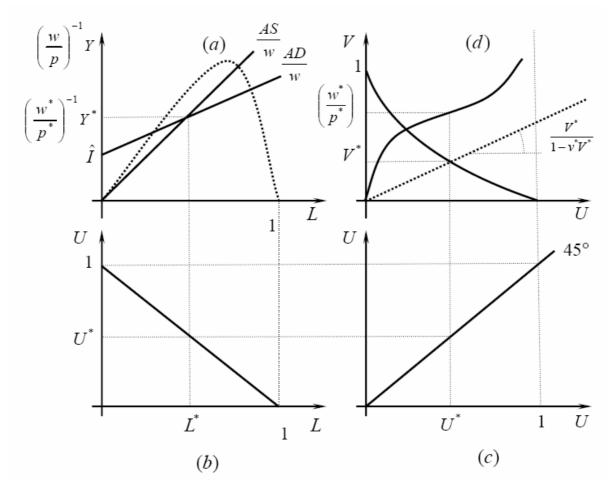


Figure 5: Demand constrained equilibrium.

In panel (a) of figure 5 there is the equilibrium in the goods market. In panel (b) there is the one-to-one relationship between employment and unemployment. In panel (c) there is a 45-degree line. Finally, in panel (d) there is the Beveridge curve and the (mirrored) equilibrium wage function.

Observing the diagrams in figure 5, it is quite clear that – ceteris paribus – an increase (decrease) in the nominal expenditure in wage units, i.e. an improvement (deterioration) in the state of long-term expectations, leads to an increase (decrease) in employment and in the recruiters-unemployment ratio and to a decrease (increase) of the equilibrium real wage.

3. Empirical Implications

Empirical contributions inspired by New 'Farmerian' economics are still in their infancy. Two seminal attempts developed within this theoretical framework are Guerrazzi (2011) and Gelain and

Guerrazzi (2010). In what follows, I provide a short summary of the empirical results achieved in both contributions trying to link them to the theoretical framework developed in section 2.

3.1 Pro-Cyclicality of Real Wages and a Rationale for the Shimer Puzzle

Calibrating and simulating a dynamic model economy build along the lines described in section 2 with the aim of fitting US first-moment data, Guerrazzi (2010) shows that the demand-driven competitive two-sided search framework put forward by Farmer (2008a-b, 2009, 2010a-b-c) is able to replicate the observed pro-cyclicality of real wages as well as to provide a rationale for the so-called Shimer (2005) puzzle, i.e. the relative stability of labour productivity in spite of the large volatility of labour market tightness indicators.¹⁹

On the one hand, the former result is obtained by assuming that the autonomous investment expenditure boosts capital accumulation by overcoming the 'classical' trade-off between real wages and employment. On the other hand, the latter is obtained by taking the corporate recruiter rate as a proxy of observed job vacancies. Obviously, Guerrazzi's (2011) resolution of the Shimer (2005) puzzle deeply relies on the special features of the equilibrium wage function illustrated in figure 4. In other words, exploiting a quite conventional calibration of the model economy, Guerrazzi (2011) finds that equilibrium (un)employment can fluctuate over a range in which the relevant Beveridge curve is steeper than the equilibrium wage function.

3.2 US versus European Labour Markets

Gelain and Guerrazzi (2010) develop a DSGE model very close to the framework outlined in section 2. Specifically, relying on Bayesian techniques the paper by Gelain and Guerrazzi (2010) aims at providing a quantitative comparison between the US and the European labour markets thorough the use of a 'Farmerian' demand-driven search framework in which equilibrium unemployment is assumed to bring relevant information in the estimation process.²⁰

Two preliminary results achieved in this work deserve to be mentioned. On the one hand, the mentioned DSGE model provides a very good fit of the US macroeconomic patterns over the last 30 years confirming that equilibrium unemployment has to be taken into serious consideration in estimating a dynamic-macroeconomic model with search externalities. Specifically, the model does a good job in replicating the observed paths of vacancies (corporate recruiters), output, consumption, investments, real wages and unemployment. On the other hand, using a filtered series for the European job vacancies (currently unavailable), the estimation of the respective matching

¹⁹ Similar results are obtained by Barnichon (2007) within a demand-constrained search model developed along the lines of the traditional matching approach popularized by Pissarides (2000).

²⁰ Gertler et al. (2008) build a DSGE model with search along the lines of Mortensen and Pissarides (1994). However, such a work does not use any unemployment measure in the estimation.

elasticities seems to suggest that the US labour market is slightly more flexible than the European labour market. In other words, for each equilibrium rate of unemployment, the European economy requires an higher equilibrium rate of recruiters (vacancies) with respect to the US economy. The former result suggests the New 'Farmerian' approach could outperform more conventional theoretical frameworks while the latter, according to the Solow (1998) criterion, confirms the conventional wisdom according to which the European labour market is more rigid – in the sense that search and production externalities are stronger – than its US counterpart.²¹

4. Policy Implications

The theoretical model developed in section 2 suggests that free-market economies may support any unemployment rate as an equilibrium phenomenon pinned down by the state of long-term expectations through the level of the investment expenditure carried out by profit earners. In what follows, I will discuss how the authorities responsible for public policies can manage in order to modify the observed allocation by stressing the feasibility and the desirability of each possible interventions.

4.1 Fiscal Policies

As I show in Appendix, a balanced budget fiscal policy would always be able to restore in one step the social-optimal level of (un)employment by eliminating the welfare-decreasing effects of search and production frictions.

Despite of this theoretical possibility, fiscal policies may be not the best way out from a situation of inefficient and involuntary unemployment because they would necessarily imply an increase in public spending. As suggested by Farmer (2010a-b), it is quite likely that most individuals would vote against an increase in public spending because they would prefer to directly choose how to spend their money rather than leaving this choice to the government. In Farmer's (2010b) words, "I do not deny that there is a role for government to provide public goods [...] but the percentage of GDP that a society devotes to government activities should not be changed in arbitrary ways to stimulate the economy during recessions" (Farmer, 2010b, p. 170).

4.2 Monetary Policies

The discussion about the effectiveness of monetary policies is more articulated. Actually, the model economy outlined in section 2 is not equipped to properly discuss traditional monetary policies

_

²¹ In a recent work, Farmer (2010c) provides a monetary version of the model presented in section 2 and shows that over the period 1952-2007 it fits US data better than its New Keynesian competitor.

because the monetary sector remains completely on the background of the analysis.²² However, it is well-known that this kind of policies provide for the management of money supply in order to affect the interest rate. On the one hand, in periods of expansion the central bank reduces money supply in order to increase the interest rate aiming at maintaining a stable value of the currency. On the other hand, in periods of contraction the central bank increases money supply in order to reduce the interest rate aiming at stimulating the economic activity.²³

Recent macroeconomic evidence suggest that traditional monetary policies such as those mentioned above might be seriously undermined; indeed, the price moderation prompted by the inflow of low-cost commodities coming from developing countries such as China and India favoured the creation of a macroeconomic scenario characterized by relatively low interest rates in many OECD countries. As a consequence, it seems unlikely that further reductions could actually stimulate the economy.

4.3 A New Policy Proposal

As a reaction to the current financial-induced crisis, Farmer (2010a-b) puts forward a new policy proposal by suggesting the advisability of extending the role of the central bank beyond the control of money supply. Specifically, in a macroeconomic scenario in which fiscal policies appear inopportune and monetary policies useless, the performance of real world economies has been deeply influenced by the sudden and sometimes irrational fluctuations of price indexes attached to stock and housing markets (e.g. Shiller 2005). The fluctuations of those indexes are completely out of the control of the central bank and they are the main determinant of non-fundamental bubbles and subsequent disastrous crashes. In Farmer's (2009, 2010b) view, bubbles and crashes are events to avoid because they have a strong influence on the factors underlying the state of long-term expectations and – by this way – on the level of the economic activity. As a consequence, Farmer's (2010a-b) policy proposal provides to expand the role of the central bank in preventing financial and housing bubbles and stop crashes through the stabilization of prices in the respective markets. This task could be accomplished by selling and buying financial shares of an index found whose

²² Augmenting the model economy with a market for money and assuming that the investment expenditure is a decreasing function of the interest rate would allow to reproduce a version of the IS-LM scheme.

²³ The symmetry of the effects produced by monetary policy shocks has been often questioned (e.g. Cover 1992 and Thoma 1994). Specifically, a restrictive monetary policy seems to be quite effective in moderating inflation during an expansion. By contrast, a policy of easy money sometimes is not enough to recover the economy in the afterwards of a recession.

composition should ideally include all publicly traded stocks weighted by their market capitalization.²⁴

The mere statement that the central bank stands ready to buy and sell at a fixed price should be enough to stabilize the market by preventing the self-fulfilling swings of confidence that in the current financial crisis were so important in determining recently observed economic outcomes.²⁵ Obviously, the actual possibility to carry out such a policy provides to solve the 'political' issue raised by the fact the central bank would find its self in the position to control the value - and sometimes the ownership - of private assets. In other words, such a policy might raise the same criticisms that Farmer (2010a-b) raises against traditional fiscal policies.

5. Concluding Remarks and Directions for Further Research

This paper aims at providing a critical assessment of the New 'Farmerian' economics, i.e. the recent Farmer's (2008a-b, 2009, 2010a-b-c) attempt to provide a new micro-foundation of Keynes's (1936) General Theory grounded on modern search and business cycle theories. The task is carried out in three different steps. First, following Guerrazzi (2011) I provide and discuss a simple theoretical model that summarizes the main arguments of the suggested approach by showing that a special importance has to be attached to the search mechanism, the choice of units and 'animal spirits' modelling. A special emphasis is attached to the possibility of the resulting framework to generate a source of real stickiness in the neighbourhood of the first-best allocation due to a turning point in the equilibrium wage function.

Second, referring to self-made RBC experiments (e.g. Guerrazzi 2011 and Gelain and Guerrazzi 2010), I discuss the main empirical implications of the resulting framework. Such an empirical review suggests that the New 'Farmerian' economics has the potential to provide a rationale for the Shimer (2005) puzzle, i.e. the relative stability of labour productivity vis-à-vis the large movements in labour market tightness indicators, as well as to confirm the conventional wisdom according to which the US labour market is more flexible and more reactive than its European counterpart.

Finally, I consider the policy implications of the New 'Farmerian' economics by stressing the problematic nature of demand management interventions and the advisability of extending the role of the central bank in preventing financial bubbles and stop crashes through the stabilization of

172).

²⁴ "The exact composition of the basket is not important. What matters is that it is know and fixed." (Farmer, 2010b, p.

²⁵ In the long run, a by-product of this price stabilization policy should be the elimination or the strong reduction of the equity premium, i.e. the risk compensation for those who invest in venture capital.

stock and housing market prices. However, I also stress that such a policy of price stabilization might run in the same problems raised by more conventional public interventions.

At the current stage, the major criticism that can be addressed to the New 'Farmerian' economics is that despite the stressed importance of the factors underlying the state of long-term expectations, very little effort is addressed towards the actual determinants of agents' beliefs and market psychology. In other words, in Farmer's (2008a-b, 2009, 2010a-b-c) analysis expectations are assumed to drive the whole economy but they are treated as an exogenous factor without any attempt to provide a sound microeconomic explanation for their pattern and their actual transmission mechanism. Additional theoretical and empirical research on this topic is called in to fill the gap.

Appendix: Optimal Fiscal Policies

A DCE can be characterized by any employment level L^* in the closed interval [0,1]. However, in section 2 I shown that a omniscient-benevolent social planner who could simultaneously operate the production and the matching technologies would always choose an employment level equal to L_s . Therefore, unless profit earners' investment expenditure is consistent with the social planner solution, a DCE will be alternatively characterized by inefficient over or under employment.

In order to provide a remedy for those sub-optimal outcomes I follow Farmer (2010b, Chapter 4) and I augment the model economy of section 2 with a public sector responsive for fiscal policies. Specifically, exploiting the multiplier effect of changes in the autonomous components of aggregate demand, I assume that wage earners' nominal income is taxed at the proportional tax rate τ and subsidized with a nominal lump-sum transfer T measured in wage units. In this case, the value of aggregate demand in wage units becomes equal to

$$\frac{AD}{w} = (1 - \tau)L + T + \hat{I} \tag{A1}$$

The existence of a public sector can raise some problematic issues. On the one hand, government spending leads to the creation of public goods. On the other hand, deficit spending raises the issue of discharging the public debt.

In order to bypass those problems, I focus only on balanced budged fiscal policies. Therefore, I will be concerned only on fiscal policies in which the tax rate and the lump-sum transfer in wage units are linked in the following way:

$$T = \tau L \tag{A2}$$

where the expression on the RHS is simply the nominal revenue in wage units of the fiscal policy under examination.

Assuming that the public authority that designs the fiscal policy knows the social optimal level of (un)employment and that it is also able to observe the actual value of \hat{I} , then it becomes possible to derive a pair $\{\tau_S, T_S\}$ that successfully implements the social-optimal level of (un)employment through a balanced budget fiscal policy. Specifically, the equilibrium in the goods market at the social-optimum level of employment L_S implies that the social-optimal level of the proportional tax rate is given by

$$\tau_{S} = \frac{\hat{I}}{L_{S}} - \frac{\alpha}{1 - \alpha} \tag{A3}$$

Finally, the social-optimal lump-sum transfer in wage units is

$$T_{\rm S} = \tau_{\rm S} L_{\rm S} \tag{A4}$$

The social-optimal fiscal policy works as follows. Whenever the actual realization of \hat{I} is too low (high) to support the social-optimum level of employment, the social-optimum balanced budget fiscal policy is implemented by a positive (negative) income tax and a positive (negative) lump-sum transfer in wage units.

ACKNOWLEDGEMENTS

This paper is for Allegra, my daughter. I would like to thank Roger E.A. Farmer and Nadia Garbellini for their comments and suggestions on earlier drafts of this work. The present version of benefited from comments received during the VII STOREP Conference (Trento, June 2010). The usual disclaimer applies.

References

- Abel, A.B., Mankiw, N.G., Summers, L.H. and Zeckhauser, R. J. (1989), "Assessing Dynamic Efficiency: Theory and Evidence", *Review of Economic Studies*, Vol. 56, No. 1, pp. 1-19.
- Abraham, K. G. and Katz, L.F. (1986), "Cyclical Unemployment: Sectoral Shifts or Aggregate Disturbances?", *Journal of Political Economy*, Vol. 94, No. 3, pp. 507-522.
- Barnichon, R. (2007), "The Shimer Puzzle and the Correct Identification of Productivity Shocks", *CEP Discussion Paper*, No. 823.
- Benassy, J-P. (1975), "Neo-Keynesian Disequilibrium Theory in a Monetary Economy", *Review of Economic Studies*, Vol. 42, No. 4, pp. 503-523.
- Cover, J.P. (1992), Asymmetric Effects of Positive and Negative Shocks, *Quarterly Journal of Economics*, Vol. 107, No. 4, pp. 1261-1282.

- Diamond, P.A. (1982), "Aggregate Demand Management in Search Equilibrium", *Journal of Political Economy*, Vol. 90, No. 5, pp. 881-894.
- Drèze, J.H. (1975), "Existence of an Exchange Equilibrium Under Price Rigidities", *International Economic Review*, Vol. 16, No. 2. pp. 301-320.
- Farmer, R.E.A. (2008a), "Old Keynesian Economics", in Farmer, R.E.A. (Ed.) *Macroeconomics in the Small and the Large: Essays on Microfoundations, Macroeconomic Applications and Economic History in Honor of Axel Leijonhufvud*, Edward Elgar Publishing, Northampton, MA, pp. 23-43.
- Farmer, R.E.A. (2008b), Aggregate Demand and Supply, *International Journal of Economic Theory*, Vol. 4, No. 1, pp. 77-93.
- Farmer, R.E.A. (2009), "Confidence, Crashes and Animal Spirits", mimeo.
- Farmer, R.E.A. (2010a), "How to Reduce Unemployment: A New Policy Proposal", *Journal of Monetary Economics*, Vol. 57, No. 5, pp. 557-572.
- Farmer, R.E.A. (2010b), *Expectations, Employment and Prices*, Oxford University Press, New York, NY.
- Farmer, R.E.A. (2010c), "Animal Spirits, Persistent Unemployment and the Belief Function", *NBER Working Paper*, No. 16522.
- Gelain, P. and Guerrazzi, M. (2010), "A DSGE Model from the Old Keynesian Economics: an Empirical Investigation", *Centre for Dynamic Macroeconomic Analysis*, *Working Paper Series*, No. CDMA10/14.
- Gertler, M., Sala, L. and Trigari, A. (2008), "An Estimated Monetary DSGE Model with Unemployment and Staggered Nominal Wage Bargaining", *Journal of Money, Credit and Banking*, Vol. 40, No. 8, pp. 1713-1764.
- Guerrazzi, M. (2011), "Stochastic Dynamic and Matching in the Old Keynesian Economics: A Rationale for the Shimer Puzzle", *Metroeconomica*, forthcoming.
- Hosios, A.J. (1990), "On the Efficiency of Matching and Related Models of Search and Unemployment", *Review of Economic Studies*, Vol. 57, No. 2, pp. 279-298.
- Kaldor, N. (1955-1956), "Alternative Theories of Distribution", *Review of Economic Studies*, Vol. 23, No. 2, pp. 83-100.
- Keynes, J.M. (1936), *The General Theory of Employment, Interest and Money*, MacMillan and Company, London.
- Kurz, M. (2008), "Beauty Contests Under Private Information and Diverse Beliefs: How Different?", *Journal of Mathematical Economics*, Vol. 44, No. 7-8, pp. 762-784.

- Kydland, F.E. and Prescott, E.C. (1982), "Time to Build and Aggregate Fluctuations", *Econometrica*, Vol. 50, No. 6, pp. 1345-1370.
- Leijonhufvud, A. (1968), *On Keynesian Economics and the Economics of Keynes*, Oxford University Press, New York, NY.
- Malinvaud, E. (1977), The Theory of Unemployment Reconsidered, Basil Blackwell, Oxford.
- Moen, E.R. (1997), "Competitive Search Equilibrium", *Journal of Political Economy*, Vol. 105, No. 2, pp. 385-411.
- Mortensen, D.T. and Pissarides, C.A. (1994), "Job Creation and Job Destruction in the Theory of Unemployment", *Review of Economic Studies*, Vol. 61, No. 3, pp. 397-415.
- Shiller, R.J. (2005), Irrational Exuberance, 2nd edition, Princeton University Press.
- Pissarides, C.A. (2000), *Equilibrium Unemployment Theory*, 2nd Edition, MIT Press, Cambridge, MA.
- Shimer, R. (2005), "The Cyclical Behavior of Equilibrium Unemployment and Vacancies", *American Economic Review*, Vol. 95, No. 1, pp. 25-48.
- Solow, R.M. (1998), "What is Labour-Market Flexibility? What is it Good for?", *Proceedings of the British Academy*, Vol. 97, pp. 189-211.
- Solow, R.M. and Stiglitz, J.E. (1968), "Output, Employment, and Wages in the Short-Run", *Quarterly Journal of Economics*, Vol. 82, No. 4, pp. 537-560.
- Thoma, M.A. (1994), Subsamble Instability and Asymmetries in Money-Income Causality, *Journal of Econometrics*, Vol. 64, No. 1-2, pp. 279-306.